## God Surrounds Elisha With an Army – 2 Kings 6:8-23 March 22, 2020

### Dear Parents,

As we move through this unique time of social distancing, we don't have to neglect our spirits. You have a wonderful opportunity to be your child's spiritual instructor. The lesson that follows was designed to be done easily at home without anything other than some paper and something to write with. Everything else is provided on these pages. I pray your time with your children in the Word is truly special. This particular lesson is designed with our current situation in mind. While chaos seems to be erupting around us, we have the opportunity to show our children how to face the situation with faith and the strength of God. The following Bible story addresses just such a time in the life of the Children of Israel. Don't let this precious opportunity pass through your fingers. Carolyn

### Start with prayer:

Dear Lord, thank You that we all get to be here together. Would you please come and join us here through Your Holy Spirit and teach us how to understand You better and love You more. In Jesus' name we pray. Amen.

### Use the Link Provided on the Web page Video – All Around the World Supplies

• "All Around the World" teaching video

## Discuss and Watch "All Around the World"

**Say:** We're learning that God is everywhere. Today's Bible story is about Elisha and his servant who got to see God's army all around them. And God isn't just around us, he's at work everywhere—all over the world!

Ask: What are some countries you know about besides ours? How do you know about them?

Say: Let's see what God is doing in five different countries.

## Watch "All Around the World."

**Ask:** Which story from our video was the most amazing to you? Why? What does it tell you about God to see him at work all around the world?

**Say:** God is everywhere, so we look for him around us. And we can look for him in other countries like Peru, Zambia, Thailand, and Norway!

#### Object Lesson – That's Me! Supplies

- <sup>1</sup>/<sub>4</sub> Piece of paper for each person
- An ink pad, a sharpie, a marker, even a pencil anything with which to make a thumb print

## **Study Fingerprints**

**Say:** Detectives often search for fingerprints to identify people who were at crime scenes. Fingerprints are everywhere! Every person has a unique fingerprint that's unlike anyone else's. Have kids examine their thumbprints for several seconds and try to memorize what they look like. Encourage kids to compare their own thumbprints to a friend's and notice differences.

## **Make Fingerprints**

**Say:** You think you know what your fingerprint looks like, but can you recognize it compare it with others? Let's do an experiment to find out.

Have each person write their name on the back of the paper. Then, color everyone's thumb with the ink, sharpie, or marker. Have them make a print on their paper. Tell them not to show it to anyone else.

## **Find Fingerprints**

Have everyone mix up their prints and then lay them a table. Have kids try to identify their own prints and turn over the papers to reveal if they're correct.

## Talk About It

**Say:** Fingerprints provide evidence to confirm a person's identity. Like you looked for your fingerprints, you can look for God. His fingerprints are all around us because God is everywhere. They're on every flower we see, every animal we observe, and every person we come into contact with.

Ask: What can you do to better notice evidence of God around you?

Say: God is everywhere. Like detectives look for fingerprints, we can look for evidence of God in our everyday lives.

## Bible Discovery – God Surrounds Elisha With an Army (2 Kings 6:8-23) Supplies

- Bible
- Story Boards
- 3 pieces of paper torn in half or index cards
- Using a separate half sheet or index card for each word, write the following in large letters: tree, apple, giraffe, yellow, newspaper, grape.

#### **Play Charades**

Say: Let's start our Bible story time with a game of Charades.


Choose a child to be the Actor. Show the Actor one of the index cards. Then step behind the Actor and hold up the card so everyone else can read it without the Actor seeing what you're doing. Before the Actor even starts to act, kids will "guess" correctly. Continue this way with all the cards, trying not to let the Actor know what you're doing.


Have kids tell the Actor how they were able to guess so quickly.

Say: Our Charades game reminds me of what happened in today's Bible story. Let's check it out.


# Using the story boards found in the PDF below, read the story of Elisha and God's army. The text for the story is on the boards.








Once there was a great prophet named Elisha, who lived long ago in the land of Israel. He taught the people to worship God and to obey God's laws.







and Ben-Hadad, the cruel king of Syria, who had been at war with the people of Israel.







With his mighty, well equipped army ready to fight, he was sure that they could wipe out Israel's army.

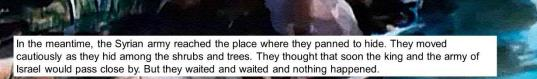

















At last the captain of the Syrian army sent a messenger back to Ben-Hadad to tell him they had waited for hours without seeing a sign of Israel's army. "Strange!" Ben-Hadad muttered. So he made new plans, making doubly sure to keep them secret.




Again, the Syrian armies hid and waited, while their scouts kept a watch on the road, but there was no cloud of dust raised by approaching horses and chariots.









Now Ben-Hadad had heard of Elisha and the God he served. He thought that if only he could take Elisha prisoner, the prophet would be powerless, and they could carry out their plans. So he sent spies to the land of Samaria.




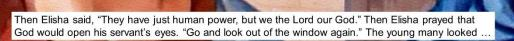





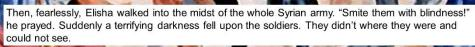



But Elisha didn't even look worried. He said, "Fear not. They that are with us more than they have with them."












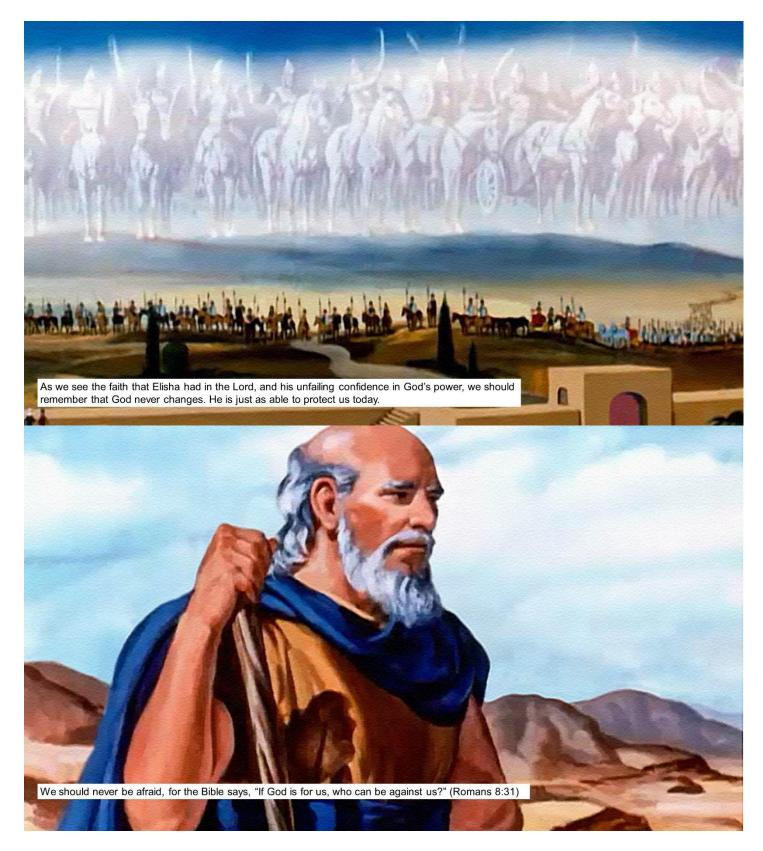












**Review the story**. Read the passages below and help the kids understand what God did for Elisha that day.

Read 2 Kings 6:8-10.

Say: The king of Aram couldn't keep his battle plans a secret because God was showing them to Elisha! God is everywhere, so he could hear all the battle plans and tell Elisha what they were. That made it hard for the Arameans to win any battles. So the king of Aram was mad at Elisha! He asked people to go find and capture Elisha.

### Read 2 Kings 6:12-14.

**Say:** When we feel surrounded by our problems, we can remember that God is everywhere, so we look for him around us. His army of angels is always there, ready to support us, comfort us, and defend us. And God always wins!

**Pray:** God, open our eyes and let us see that you are everywhere.

- **Ask:** Tell about a way you've seen God at work when you've had a problem or worry. Share your own example first.
- **Say:** Because God is everywhere, we don't have to feel alone or overwhelmed by our problems. Have kids pick up their index cards and throw them away.

#### Lead the Blind

Say: God is everywhere, and he placed his army all around Elisha. But that's not all God did.

#### Read 2 Kings 6:18-20.

Have kids form pairs. If you have one child, you will have to be the other half of the "pair". The older partner in each pair will be the Aramean. The Arameans will point to a place in the room they want to go and then close their eyes. The younger partners will then lead their Aramean partners somewhere far away from where they pointed.

Have kids switch roles and lead the Arameans again.

**Say:** This is kind of a funny battle story, isn't it? God is everywhere, and he was there, helping Elisha lead the blind enemies to the wrong place! When they realized they were in the wrong place, Elisha and the king of Israel fed them a meal and sent them home. No one was killed in this battle. They even got a free meal! But you know what? The Arameans left Israel alone after that.

Ask: Why do you think the Arameans didn't fight Israel after this experience?

There's a coloring sheet attached to this file. If you can print it out, it will help your kids remember the story.

Close your time together as a family in prayer.

